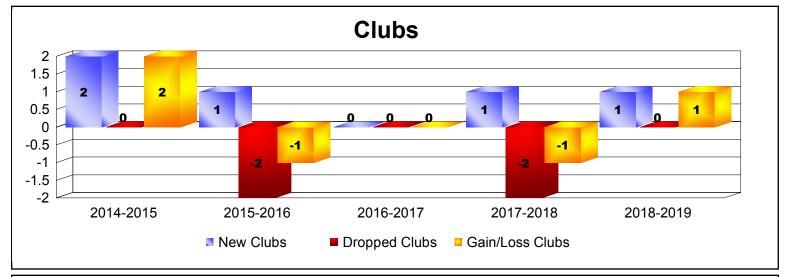
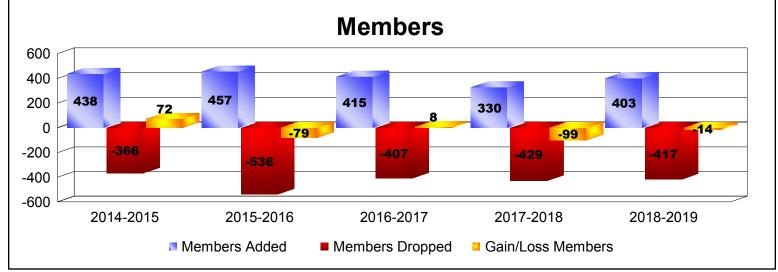
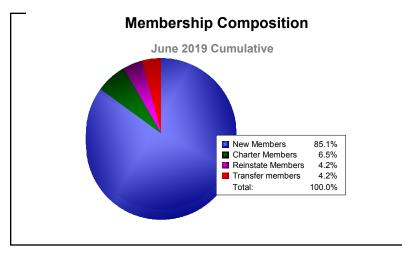
District 2 S3

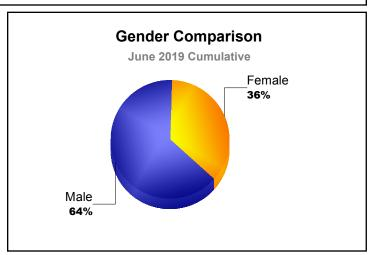
As of June 2019 Cumulative

Year	New Clubs	Dropped Clubs	Gain/ Loss Clubs	New Members	Charter Members	Reinstate Members	Transfer Members	Total Member Added	Total Members Dropped	Gain/ Loss Members
2014-2015	2	0	2	332	57	33	16	438	-366	72
2015-2016	1	-2	-1	386	27	16	28	457	-536	-79
2016-2017	0	0	0	385	3	13	14	415	-407	8
2017-2018	1	-2	-1	260	21	28	21	330	-429	-99
2018-2019	1	0	1	343	26	17	17	403	-417	-14
Average	1	-1	0	341	27	21	19	409	-431	-22









MBR0065 Page 1 of 1 10/3/2019 3:06:38PM